AI Art Tools Workshop | Virtual Session





Georgia Institute of Technology

Al Art Tools for Image, Video, Audio

- Adobe Firefly Suite (Firefly, Photoshop, Illustrator, Premier, etc)
- Midjourney Use through Discord or <u>midjourney.com/app</u>
- DALL-E / Sora OpenAl's text-to-image/video models
- AI For Kids App JL's accessible AI Art app <u>www.aiforkids.app</u>
- Stable Diffusion Mostly open source image, audio, video
- Runway ML Image, text-to-video, lipsync, editing, custom LoRA training
- Meshy AI text to 3D model tools for animation
- Scenario AI Game design assets, 3D models, custom LoRA training
- Comfy UI Highly technical image generation software, open source
- Pika Labs Advanced text-to-video models, camera control
- Luma Labs Gaussian Splat, volumetric capture, 3D, Al video
- Many, many, others...





Adobe Firefly

Al Art: Create art, fonts and more. Adobe only trains their Al on Adobe's Stock library, public domain, and licenced images.

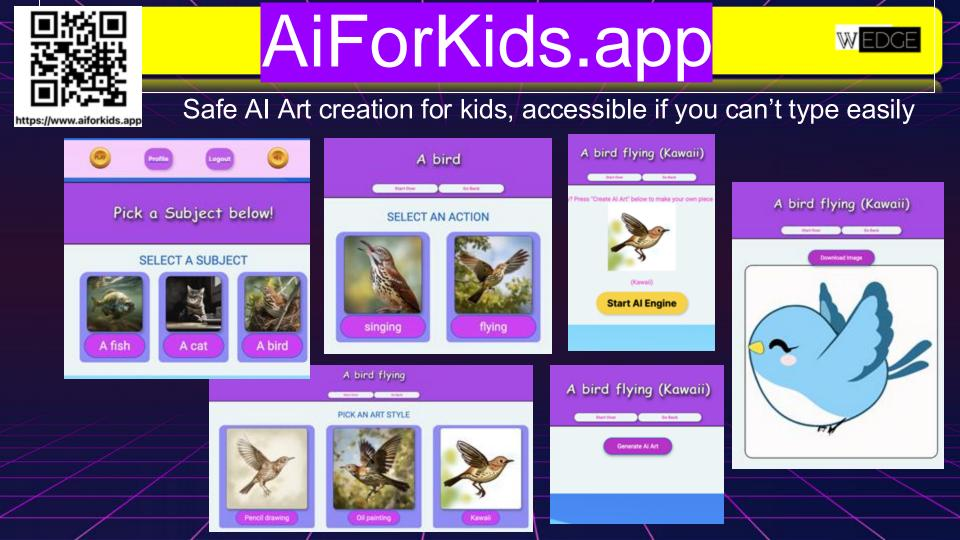












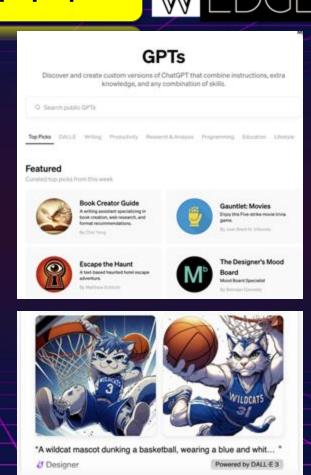
Words and Text - Copilot / Chat GPT 4

Microsoft Copilot aka Bing

Copilot works using Chat GPT 3.5 and 4. You can create AI Art images, write words, and craft creative projects.

OpenAl Chat GPT 3.5 and 4

The tool that started the consumer revolution in Generative AI. You can ask questions, get mostly good answers, use plugins to do just about anything, and create high res images using Dall-E 3's AI Art generator.

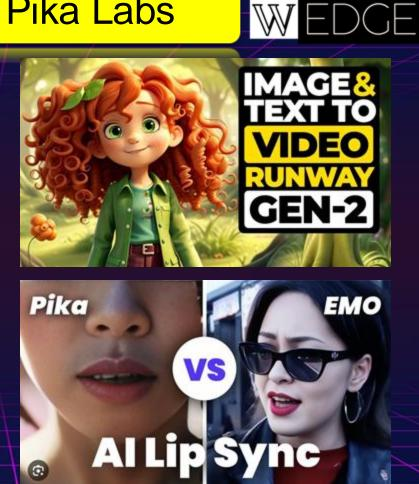


Text-to-Video - RunwayML / Pika Labs

Runway ML text-to-video Advanced text-to-video AI. You can also use your own images or video as a starting place with Gen-1 and Gen-2. Runway also has a suite of Stable Diffusion based AI Art and video editing tools.

Pika Labs

The first text-to-video AI that allows for lip sync with your AI Art creations. Still early, but very advanced!



Graphic Design - Canva Magic Studio Al

Canva Magic Studio

Advanced graphic design, and layout. AI Art, AI writing, AI slide decks, and much more to come!

T-Shirt Design Create a logo or design for a t-shirt. Create an entire fashion line just from your own art.

Brand Design

Design your brand, fashion line, or team. Create for picking colors and building your look and feel.



CE Bonus: Character Design Exercise

Character Creator Sheet Name:_

1. Write a physical description of your character.

2. What is your character's personality? (Circle or write your own)

Нарру	Quiet	Kind	Thoughful
Curious	Talkative	Brave	Smart
Clever	Adventurous	Creative	Shy

3. Describe your character's outfit/costume and accessories.

4. What is your character's name?

Describe your world



<u>World building ideas</u>: Recording studio, chef's kitchen, on a street, bedroom, living room, club, at school, at the gym, library, in class, fashion show, computer lab, airport, evil lair, old castle, forest, by the ocean, in Atlanta, on a spaceship, in the past, fantasy world, underwater, on a farm, on another planet, at graduation, at a party.

Where does your character live or work? Describe what it looks like:

Draw your background





